## ES947/LED & ES947SV/LED



engineered sound® microphones

Cardioid Condenser Boundary Microphones with Mute Switch and LED Indicator



#### **Features**

- Mounts unobtrusively in tabletops
- Low-profile element provides uniform cardioid polar pattern with 120° acceptance angle
- UniGuard® RFI-shielding technology offers outstanding rejection of radio frequency interference (RFI)
- Self-contained electronics eliminate the need for external power module
- Rugged all-metal case with a two-layer steel mesh grille
- Capacitive-type touch-sensitive switch allows users to easily mute/un-mute the microphone
- Integral LED ring indicates mute status—green when mic is live, red when muted
- Isolators provide mechanical dampening of mounting-surface vibration
- Available in two colors: black (ES947/LED) and silver (ES947SV/LED)

#### **Description**

The ES947/LED is a wide-range condenser microphone with a cardioid polar pattern. It is designed for unobtrusive table-mounted use in high-quality sound reinforcement, conferencing, professional recording, television and other demanding sound pickup applications.

The microphone features a capacitive-type touch-sensitive switch that toggles between on/mute and a Red/Green LED indicator ring that displays mute status.

The microphone requires 11V to 52V phantom power for operation.

The microphone is equipped with UniGuard® RFI-shielding technology, which offers outstanding rejection of radio frequency interference (RFI).

The output of the microphone is a 3-pin XLRM-type connector.

The microphone's cardioid polar pattern provides a 120° angle of acceptance (cardioid in hemisphere above mounting surface).

Isolators are included with the microphone for optional mechanical isolation from the mounting surface. The microphone is enclosed in a heavy-duty die-cast case and is protected by a two-layer steel mesh grille. The low-profile housing has a low-reflectance black finish. The microphone is also available in silver as the ES947SV/LED.

### **Installation and Operation**

The ES947/LED requires 11V to 52V phantom power for operation.

Output is low impedance (Lo-Z) balanced. The signal appears across Pins 2 and 3; Pin 1 is ground (shield). Output phase is "Pin 2 hot"—positive acoustic pressure produces positive voltage at Pin 2.

The microphone should be installed on a flat, unobstructed mounting surface. The small-diameter capsule near the boundary eliminates phase distortion and delivers clear, high-output performance.

To mount the microphone in a tabletop without the isolators, a 20.5 mm ( $^{13}/_{16}$ ") diameter hole is required. To mount the microphone with the isolators, a 23.5 mm ( $^{15}/_{16}$ ") hole is required. Place the isolators on either side of the hole to achieve mechanical isolation from the mounting surface.

The capacitive-type touch-sensitive switch enables muting functionality: press to mute, press again to un-mute. The LED indicator ring lights green when the microphone is live and lights red when the microphone is muted.

Avoid leaving the microphone in the open sun or in areas where temperatures exceed 110° F (43° C) for long periods of time. Extremely high humidity should also be avoided.

#### **Architect's and Engineer's Specifications**

The microphone shall be a fixed-charge condenser designed for use in table-mount boundary applications. It shall have a cardioid polar pattern with a uniform 120° angle of acceptance (cardioid in hemisphere above mounting surface) and a frequency response of 40 Hz to 13,000 Hz. The microphone shall operate from an external 11V to 52V DC phantom power source. It shall be capable of handling sound input levels up to 142 dB with a dynamic range of 114 dB. Nominal open circuit output voltage shall be 10 mV at 1 V, 1 Pascal. Output shall be low impedance balanced (200 ohms). It shall offer outstanding rejection of radio frequency interference (RFI).

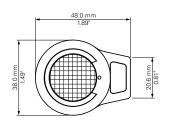
The microphone shall feature a capacitive-type touch-sensitive switch that toggles between on/mute and a Red/Green LED indicator ring that displays mute status.

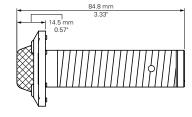
The microphone shall incorporate self-contained electronics, eliminating the need for an external power module. The output of the microphone shall be a 3-pin XLRM-type connector.

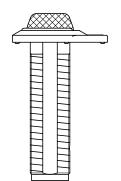
The microphone shall have a maximum diameter of 48.0 mm (1.89") and an overall length of 84.8 mm (3.33"). Weight shall be 66 grams (2.3 oz). The microphone shall be housed in an all-metal case with a two-layer steel mesh grille. Finish shall be low-reflectance black [silver]. The microphone shall include resilient isolators for reduction of mechanical noise transfer from the mounting surface.

The Audio-Technica ES947/LED (ES947SV/LED) is specified.

# ES947/LED & ES947SV/LED







### **Specifications**

Polar pattern

**Element** Fixed-charge back plate, permanently

polarized condenser

Half-cardioid (cardioid in hemisphere

above mounting surface)

40-13,000 Hz

Frequency response Open circuit sensitivity -40 dB (10 mV) re 1V at 1 Pa

Impedance 200 ohms

142 dB SPL, 1 kHz at 1% T.H.D. Maximum input sound level

Dynamic range (typical) 114 dB, 1 kHz at Max SPL 66 dB, 1 kHz at 1 Pa

Signal-to-noise ratio1

Phantom power requirements 11-52V DC, 5.7 mA typical Switch

Weight

Dimensions

Touch-sensitive control: on/mute 66 g (2.3 oz)

84.8 mm (3.33") long,

38.0 mm (1.49") diameter

48.0 mm (1.89") maximum width

Integral 3-pin XLRM-type

One pair isolators

#### Output connector Accessories furnished


In the interest of standards development, A.T.U.S. offers full details on its test methods to other industry professionals on request.

1 Pascal = 10 dynes/cm<sup>2</sup> = 10 microbars = 94 dB SPL

<sup>1</sup> Typical, A-weighted, using Audio Precision System One.

Specifications are subject to change without notice.

frequency response: 40-13,000 Hz



polar pattern



audio-technica.com ©2014 Audio-Technica